TransArctic Canada Inc. 11/30/2009
Page 1 of 1

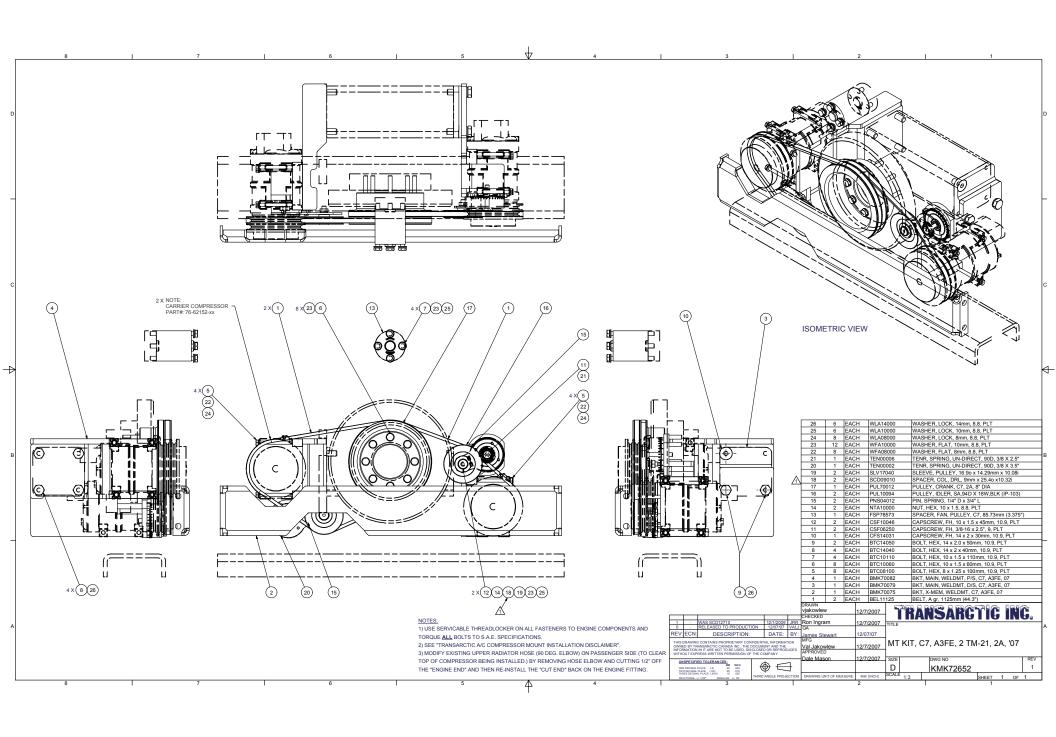
Yield Extension	Jof M Cost	Weight l	Date _{Unit}	Bin	Description od# Description	Product Number Line Component Pr
0		73.54	8/23/2007		Mt Kit, C7, A3FE, 2 TM-21, 2A, '07	KMK72652
12.9	6.49	2	each		Belt, A gr, 1125mm (44.3") (17443)	10 BEL11125
75.0	75.00	1	each		Bkt, X-mem, Weldmt, C7, A3FE, 07	20 BMK70075
94.6	94.65	1	each		Bkt, Main, Weldmt, D/S, C7, A3FE, 07	30 BMK70079
78.0	78.05	1	each		Bkt, Main, Weldmt, P/S, C7, A3FE, 07	40 BMK70082
32.0	32.00	1	each		SPACER, FAN, PULLEY, C7, 85.73mm(3.375")	50 FSP78573
27.2	27.25	1	each		Fitting, Manifold, GMpadMount, VOR, dwn, MIO	55 FTS10198
9.9	4.99	2	each		Pulley, Idler, SA,94d x 18w,Blk (IP-103)	60 PUL10094
125.0	125.00	1	each		Pulley, Crank, C7, 2A, 8" DIA	70 PUL70012
4.4	2.20	2	each		Spacer, Col, Drl, 9mm x 25.4o x10.32i	80 SCD09010
10.5	5.28	2	each		Sleeve, Pulley, 16.9o x 14.29mm x 10.08i	90 SLV17040
44.6	44.63	1	each		Tenr,Spring,Un-Direct,90d,3/8 x4.5"/3.5"	100 TEN00002
49.2	49.29	1	each		Tenr, Spring, Un-Direct, 90d, 3/8 x2.5"	110 TEN00006
13.5	13.58	1.00	each		Hose,RAD, Crvd,Sht"U",1.25" ID(72205)	112 HOR01301
8.1	8.13	1.00	each		Hose,RAD,Curved,Lg 90,1.25" ID(cut71425)	114 HOR01302
3.0	1.50	2	each		Tube, Stl, Exh, 1.25"o.d., Straight,4.0"	116 TUS01304
2.4	0.61	4	each		Clamp, Gear, #20, 3/4-1 3/4 (19/44mm), S	118 CLP20001
17.3	17.36	1	each		Bag Kit, Fasteners, KMK72652/2052	120 KBK72652

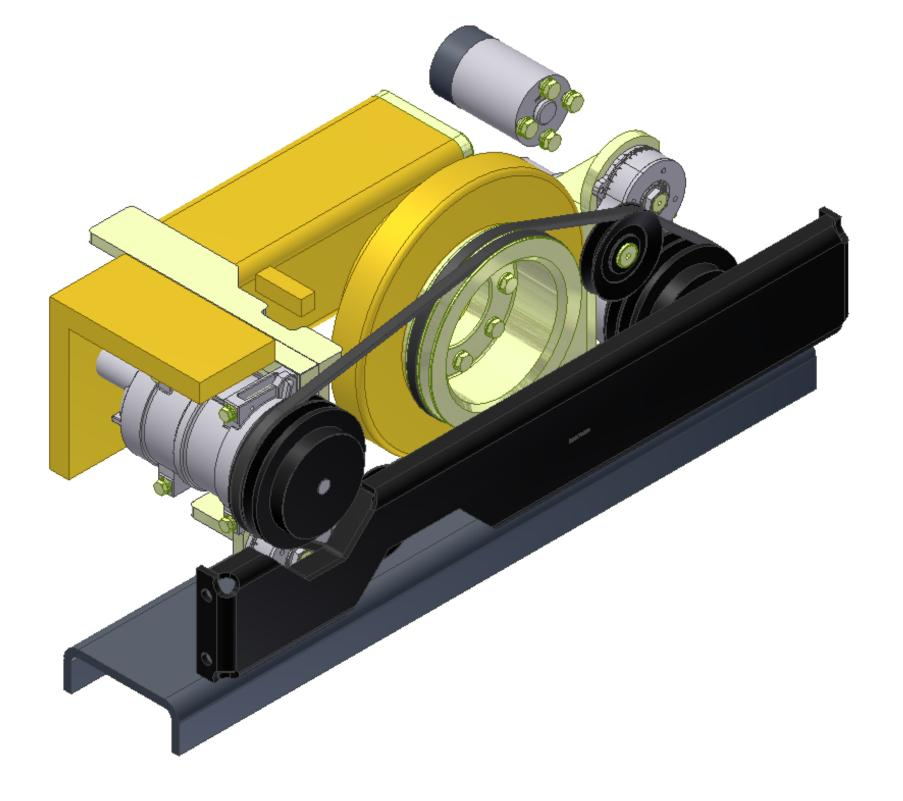
TEN00002 to be set-up as CW rotation @ 3.5" CTL base to CTL pulley. (Drill hole @ 1".)

608.30

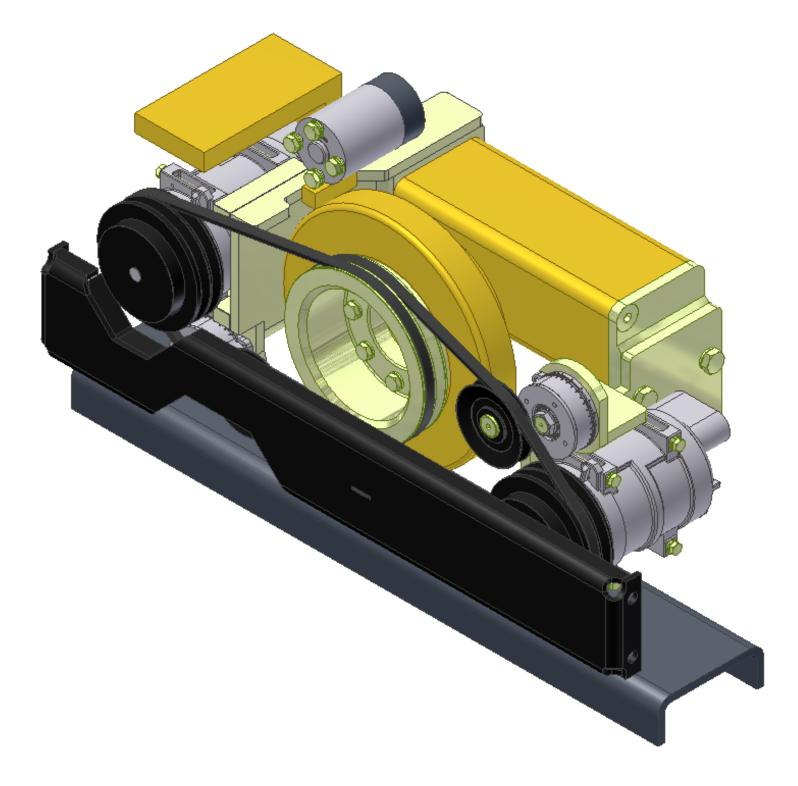
TransArctic Canada Inc.

Product Number Line Component	Description Prod# Description	Bin	Date Unit	Weight Uof M Qty	Yield
KBK72652	Bag Kit, Fasteners, KMK72652/2052		08/22/07	3.92	0
10 BTC08100	Bolt, Hex, 8 x 1.25 x 100mm, 10.9, Plt		each	8	
20 BTC10060	Bolt, Hex, 10 x 1.5 x 60mm, 10.9, Plt		each	8	
30 BTC10110	Bolt, Hex, 10 x 1.5 x 110mm, 10.9, Plt		each	4	
40 BTC14040	Bolt, Hex, 14 x 2 x 40mm, 10.9, Plt		each	4	
50 BTC14050	Bolt, Hex, 14 x 2 x 50mm, 10.9, Plt		each	2	
60 CSF06250	Capscrew, FH, 3/8-16 x 2.5", Alloy, Plt		each	2	
70 CSF10046	Capscrew, FH, 10 x 1.5 x 45mm, 10.9,Plt		each	2	
80 CSF14031	Capscrew, FH, 14 x 2 x 30mm, 10.9,Plt		each	1	
90 NTA10000	Nut, Hex, 10 x 1.5, 8.8, Plt		each	2	
100 PNS04012	Pin, Spring, 1/4" d x 3/4" lg, ST, PLT		each	2	
110 WFA08000	Washer, Flat, 8mm, 8.8, Plt		each	8	
120 WFA10000	Washer, Flat, 10mm, 8.8, Plt		each	12	
130 WLA08000	Washer, Lock, 8mm, 8.8, Plt		each	8	
140 WLA10000	Washer, Lock, 10mm, 8.8, Plt		each	6	
150 WLA14000	Washer, Lock, 14mm, 8.8, Plt		each	6	



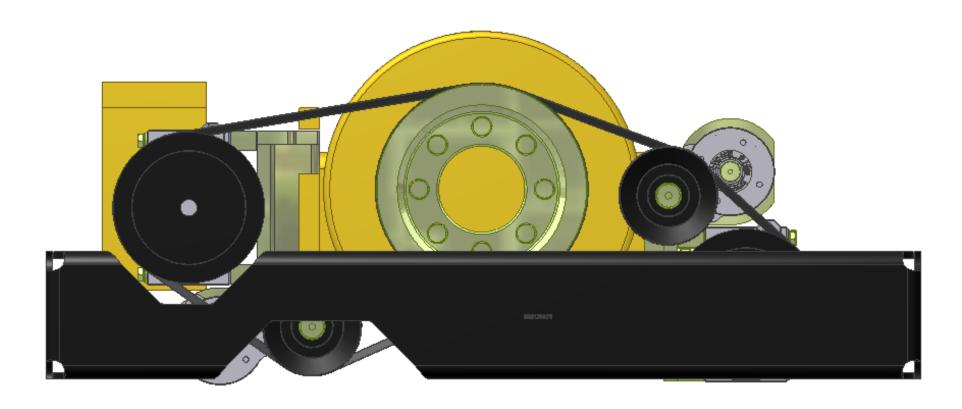




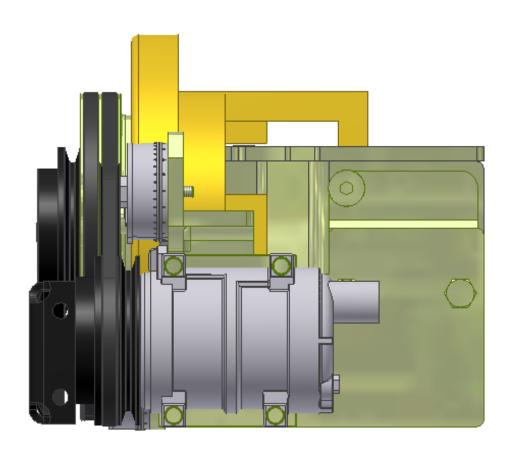






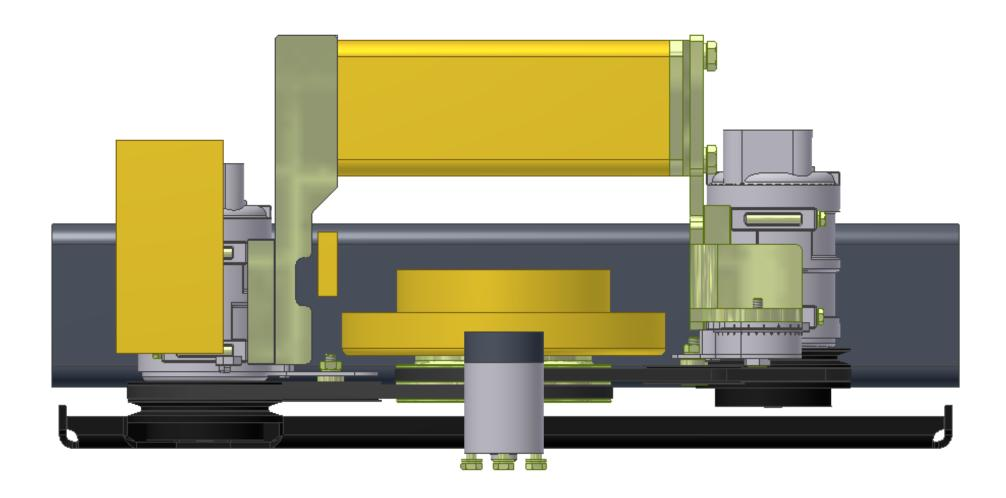



















-MODIFY EXISTING OVERFLOW BOTTLE RAD HOSE & HOR01302 AS SHOWN. (CUT +/- 6" OFF OF THE 90 DEG. END OF HOR01302 HOSE.)




MODIFY HOR01302 AS SHOWN IN THE ABOVE PICTURES TO SUIT PROPER INSTALLATION.)



USE HOR01301 AS IS.



- BMK70075 (NEW CROSSMEMBER) NOT SHOWN FOR CLARITY.



- KEEP RAD HOSE AWAY FROM TENSIONER ARM MAXIMUM DISTANCE BY SECURING TO CHASSIS CROSS MEMBER. CAN BE DONE AFTER INSTALLATION FROM BELOW USING CABLE TIES.

TransArctic A/C Compressor Mount Installation Disclaimer

All compressor mounts should be installed by qualified and trained personnel using proper tools and equipment in safe working conditions following industry standard guidelines for motor vehicle service and repair.

The installer of any compressor mount purchased from TransArctic must undertake all responsibility of issues arising from that compressor bracket being installed on any vehicle. As well as insure that a **proper and sufficient ground** is established between the compressors' clutches and the vehicle's engine. Mount functionality, operation and durability can all be compromised by an incompetent installation.

Due to the many different situations, parameters and application criteria, which are beyond the compressor mount manufacturer's control, TransArctic does not warrant design, durability, or operational functionality of any compressor mount improperly installed by another party.

With no implied guarantees it is the mount installer's strict responsibility to determine safety and functionality, of the compressor mount, at the time of installation.

Please contact TransArctic with any issue arising from installation so we may better improve the product. If you have any reservations about the compressor mount integrity contact TransArctic immediately at 1-877-COLD-AIR.